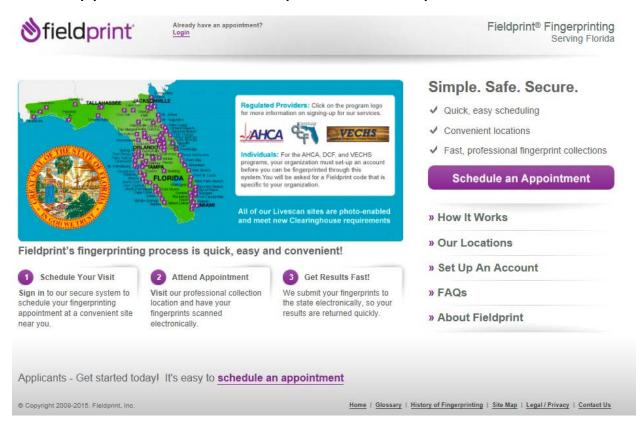
REGISTRATION INSTRUCTIONS

1. Applicants will visit http://www.fieldprintflorida.com/

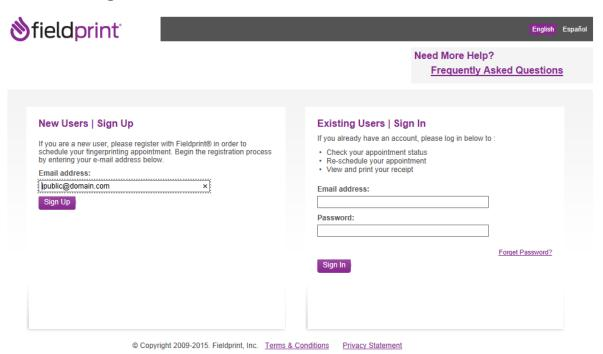


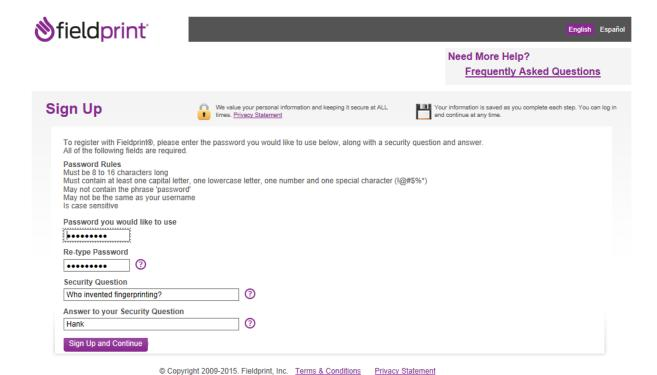
2. Applicants will click on to the next page...

Schedule an Appointment

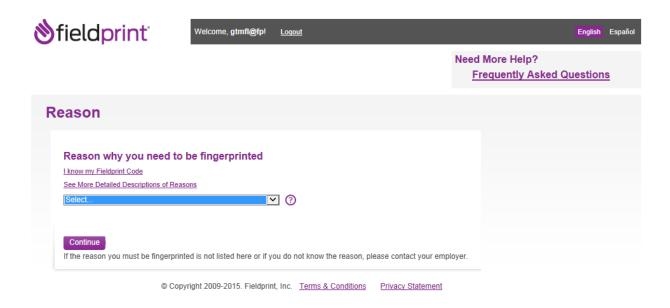
to continue on

3. Applicants will then sign up as a new user or sign in as an existing user.

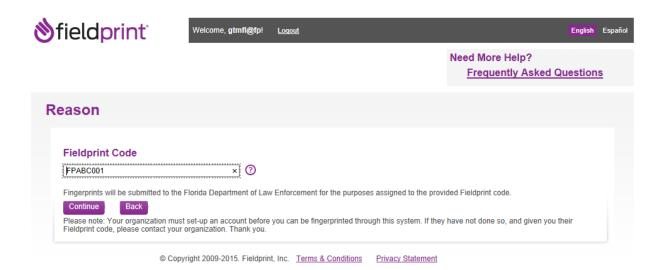




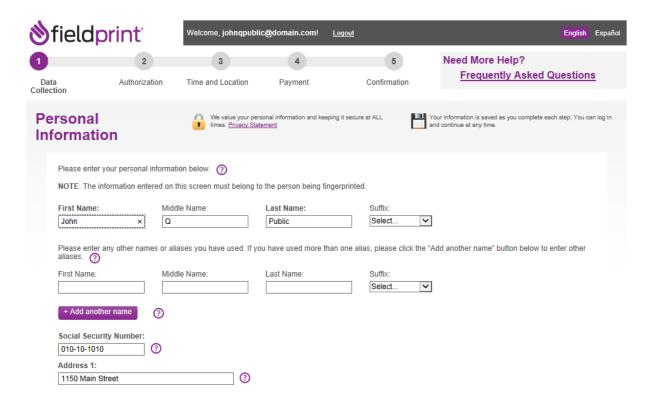
4. Applicants will be led to the next page and select "I know my Fieldprint Code" which was provided to you.

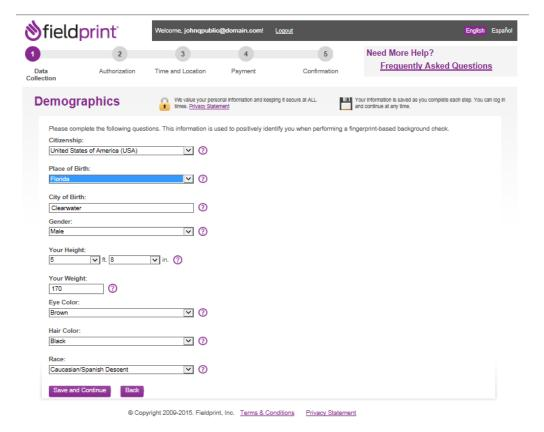


5. Applicant will enter the "Fieldprint code".

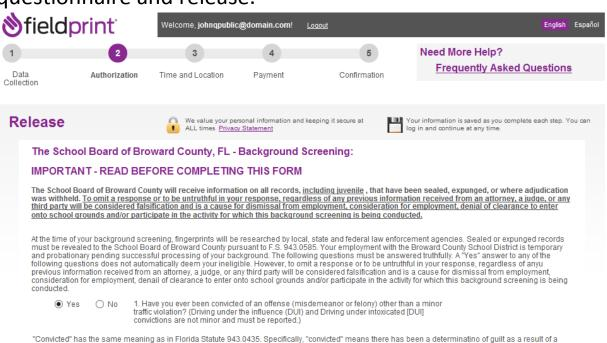


6. Once this is completed, you will be led to the personal information, demographics, some additional information specific to the purpose you are being fingerprinted and release portion.



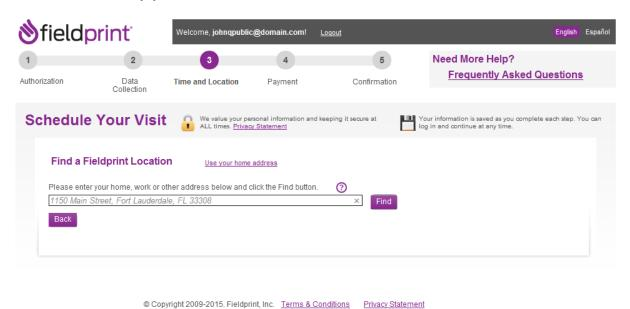


7. The Applicant will be led to the security background check questionnaire and release.

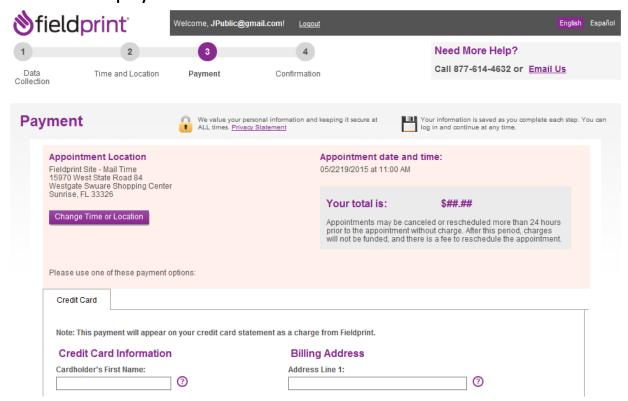


"Convicted" has the same meaning as in Florida Statute 943.0435. Specifically, "convicted" means there has been a determinatino of guilt as a result of a trial or the entry of a plea of quilty or nollo contendere, regardless of whether adjudication is withheld, and includes an adjudication of beinquency of a juvenile as specified in this section. Conviction of a similar offense includes, but is not limited to, a conviction by a federal or military tribunal, including courts-martial conducted by the Armed Forces of the United States, and includes a conviction or entry of a plea of guilty or nolo contendere resulting in a sanction in any state of the United States or other jurisdiction. A sanction in includes, but is not limited to, a fine, probation, community control, parole, conditional release, control release, or incarceration in a state prison, federal prison, private correctional facility, or local detention facility.

8. Next, the applicant will be able to schedule their visit.



9. Then make payment



10. After payment, a confirmation page is displayed.

